# Genie® AWP<sup>™</sup>-20S, AWP-25S, AWP-30S, AWP-36S, AWP-40S

### **Specifications**

Models		AWP-20S AW		WP-25S		AWP-30S	
Measurements	US	METRIC	US	METRIC	US	METRIC	
Working height max. <sup>(1)</sup>	26 ft 1 in	8.0 m	30 ft 11 in	9.4 m	35 ft 6 in	10.8 m	
Platform height	20 ft 1 in	6.1 m	24 ft 11 in	7.6 m	29 ft 6 in	9.0 m	
A Height - stowed (standard)	6ft 6in	1.98 m	6 ft 6 in	1.98 m	6 ft 6 in	1.98 m	
B Height Tilted back <sup>(2)</sup> (standard)		-		-		-	
Length - stowed (standard)	4 ft 1 in	1.24 m	4 ft 3.5 in	1.31 m	4 ft 5 in	1.35 m	
Length - tilted back <sup>(2)</sup>		-		-		-	
() Width	2 ft 5 in	0.74 m	2 ft 5 in	0.74 m	2 ft 5 in	.74 m	
Productivity							
Lift capacity	350 lb	159 kg	350 lb	159 kg	350 lb	159 kg	
Outrigger footprint (I/w) (standard)	5ft 1 in/4ft 5 in	1.55/1.35 m	5 ft 9 in/5 ft 1 in	1.75/1.55 m	6 ft 4 in/5 ft 8 in	1.93/1.73 m	
Corner access <sup>(3)</sup> (standard)	1 ft 3 in	38 cm	1 ft 7 in	48 cm	1 ft 10 in	0.56 m	
• Wall access front/side (standard)	6 in/1 ft 1 in	0.15/33 cm	7 in/1 ft 5 in	0.18/43 cm	8 in/1 ft 9 in	0.20/0.53 m	
G Outrigger footprint (I/w) (standard)	8 ft 1 in/7 ft 5 in	2.46/2.26 m	9ft 9in/9ft 2in	2.97/2.79 m	9 ft 9 in/9 ft 2 in	2.97/2.79 m	
() Corner access <sup>(3)</sup> (standard)	1 ft 7 in	0.48 m	2 ft 6 in	0.76 m	2ft 3in	0.69 m	
• Wall accesss front/side (standard)	1 ft 7 in/2 ft 8 in	0.48/0.81 m	2 ft 5 in/3 ft 6 in	0.74/1.07 m	2 ft 3 in/3 ft 6 in	0.69/1.07 m	
Standard platform dimensions (I/w/h)	27/26/44.75 in	0.69/0.66/1.14m	27/26/44.75 in	0.69/0.66/1.14 m	27/26/44.75 in	0.69/0.66/1.14 r	
Gated standard platform dimensions (I/w/h)	27/26/44.75 in	0.69/0.66/1.14m	27/26/44.75 in	0.69/0.66/1.14 m	27/26/44.75 in	0.69/0.66/1.14 n	
Gated narrow platform dimensions (I/w/h)	26/20/44.75 in	0.66/0.51/1.14m	26/20/44.75 in	0.66/0.51/1.14 m	26/20/44.75 in	0.66/0.51/1.14 r	
Weight and Floor Loading <sup>(4)</sup>							
AC models (Standard)	677 lb	307 kg	727 lb	330 kg	777 lb	352 kg	
DC models (Standard)	766 lb	347 kg	817 lb	371 kg	867 lb	393 kg	
Air motor (Standard)		-		-	777 lb	352 kg	
Occupied floor pressure	0.35 psi	2.40 kPa	0.28 psi	1.9 kPa	0.24 psi	1.65 kg	
Models	AWP	P-36S	AWP	-40S			
Magguramonto	110	METDIC	110	METDIC		P	

mouolo		000		
Measurements	US	METRIC	US	METRIC
Working height max. <sup>(1)</sup>	42 ft 5 in	12.90 m	46 ft 4 in	14.10 m
Platform height	36 ft 5 in	11.10 m	40 ft 4 in	12.30 m
A Height - stowed (standard)	9 ft 1.5 in	2.78 m	9ft 1.5 in	2.78 m
B Height Tilted back <sup>(2)</sup> (standard)	6 ft 3.5 in	1.92 m	6 ft 6 in	1.98 m
Length - stowed (standard)	4 ft 7 in	1.40 m	4 ft 8 in	1.42 m
Length - tilted back <sup>(2)</sup>	9 ft 9 in	2.97 m	9 ft 9 in	2.97 m
() Width	2 ft 5 in	0.74 m	2 ft 5 in	0.74 m

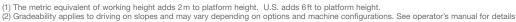
### **Productivity**

Lift capacity	350 lb	159 kg	300 lb	136 kg
Outrigger footprint (I/w) (standard)	6ft 11 in/6ft 3 in	2.12/1.91 m	7 ft 5 in/6 ft 9 in	2.26/2.06 m
Corner access <sup>(3)</sup> (standard)	2 ft 5 in	0.74 m	2 ft 7 in	0.79 m
• Wall access front/side (standard)	1 ft 2 in/2 ft 1 in	0.36/0.64 m	1 ft 3 in/2 ft 4 in	0.38/0.71 m
G Outrigger footprint (I/w) (standard)	11 ft 7 in/10 ft 11 in	3.53/3.33 m	12ft 9in/12ft 1 in	3.89/3.68 m
Corner access <sup>(3)</sup> (standard)	3 ft 4 in	1.02 m	3 ft 8 in	1.12 m
• • Wall accesss front/side (standard)	3ft 4in/4ft 4in	1.02/1.32 m	3ft 8in/5ft	1.12/1.52 m
Standard platform dimensions (I/w/h)	27/26/44.75 in	0.69/0.66/1.14m	27/26/44.75 in	0.69/0.66/1.14 m
Gated standard platform dimensions (I/w/h)	27/26/44.75 in	0.69/0.66/1.14m	27/26/44.75 in	0.69/0.66/1.14 m
Gated narrow platform dimensions (I/w/h)	26/20/44.75 in	0.66/0.51/1.14m	26/20/44.75 in	0.66/0.51/1.14 m

## Weight and Floor Loading<sup>(4)</sup>

Horgint and Floor Loading				
AC models (Standard)	1,017 lb	461 kg	1,040 lb	472 kg
DC models (Standard)	1,107 lb	502 kg	1,130 lb	513 kg
Air motor (Standard)		-		
Occupied floor pressure	0.23 psi	1.60 kPa	0.20 psi	1.37 kg

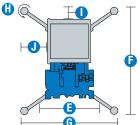
Power		Sound and Vibration Levels		
Power source - AC models	110V/50-60 Hz	Sound Pressure level (ground workstation)	<70 dBA	
	220V/50-60 Hz			
Power source - DC models	12V DC	Sound Pressure level (platform workstation)	<70 dBA	
		Vibrations	< 2.5 m/s <sup>2</sup>	

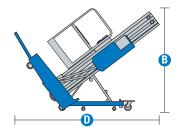


(a) Gradeability applies to thinking on slopes and may vary depending on options and machine configurations. See operators manual for a regarding slope ratings.
 (3) Weight refers to standard configuration and may vary depending on options and/or country standards.
 (4) Floor loading information is approximate and may vary depending on options and machine configurations. It should be used only with adequate safety factors.











## Genie® AWP<sup>™</sup>-20S, AWP-25S, AWP-30S, AWP-36S, AWP-40S

### SKU: Stock Models

- AWP20S01CE0001: AWP-20S, AC Power
- AWP25S01CE0004: AWP-25S, AC Power
- AWP30S01CE0004: AWP-30S, AC Power
- AWP30S01CE0005: AWP-30S, DC Power
- AWP36S01CE0002: AWP-36S, AC Power with Tilt-back frame
- AWP40S01CE0004: AWP-40S, AC Power with Tilt-back frame

#### \* Build to Order

### SKU: Stock Models

- AWP20S01CE0002: AWP-20S, DC Power
- AWP25S01CE0003: AWP-25S, DC Power
- AWP30S01CE0005: AWP-30S, DC Power

S

- AWP36S01CE0001: AWP-36S, DC Power with Tilt-back frame
- AWP40S01CE0005: AWP-40S, DC Power with Tilt-back frame

Standard

Op	Option availability S			Bt0
Power	Wet battery (DC)	<b>v</b>	V	V
	Dry battery (DC)			0
	Air motor (AWP-30s only)			0
	110V/50Hz		0	0
	220V/50Hz	<b>~</b>	V	V
	12V 110/230V 50-60Hz worldwide smart charging system	<b>v</b>	V	V
E	Sliding mid-rail standard platform	<b>v</b>	V	V
	Gated standard platform			0
Platform	Gated narrow platform			0
lat	Descent light and alarm package			0
P	Tool tray		0	0
	AC power to platform	<b>v</b>	V	V
	Standard base for all models	<b>v</b>	V	V
	Auxiliary platform lowering	<b>~</b>	V	~
	Easy operation: rolls through standard doorways	<b>~</b>	V	V
Chassis	Fast load into pickup trucks	<b>~</b>	V	V
	Forklift pockets (Standard base only)	<b>v</b>	V	V
	Ground fault interrupt	<b>~</b>	V	V
	Heavy-duty design and mast	<u>&lt;</u>	V	V
	LED lights confirm proper set-up	<u>&lt;</u>	V	V
	Outrigger storage pockets	<ul> <li></li> </ul>	V	V
	Rocker base system for maneuverability	<ul> <li></li> </ul>	V	V
	Standard outriggers	<b>v</b>	V	V
	Tie-down attachment points	<ul> <li></li> </ul>	V	V

S+ Standard +
Bto Build to Order
Standard Features
Options
Lightweight
Easy to Load and Transport
Low Floor Loading



Genie Genuine Accessories<sup>(1)</sup>

- · Platform-locating laser light
- · Fluorescent tube caddy

(1) More accessories available from Genie Genuine Parts.

Product specifications are subject to change without notice or obligation. Photographs and/or drawings herein are for illustrative purposes only. Refer to the appropriate Operator's Manual for instructions on proper equipment use. Failure to follow instructions in the Operator's Manual may result in serious injury or death... The only warranty applicable to our equipment is the standard written warranty applicable to the particular product and sale and we make no other warranty, applicable to sand services and services and services and service marks or trade names of Terex Corporation and/or their subsidiaries in the USA and many other countries. Terex, Genie, Xtra Capacity, Lift Power, Lift Guard, Lift Tools, Lift Connect and Tech Pro Link are registered trademarks of Terex Corporation or its subsidiaries.

04/22

